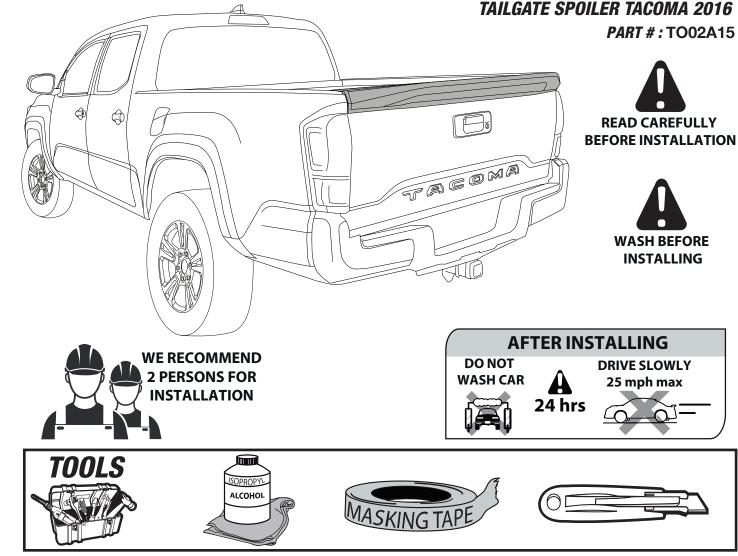


INSTALLATION MANUAL

TAILGATE SPOILER TACOMA 2016



CHECK LIST

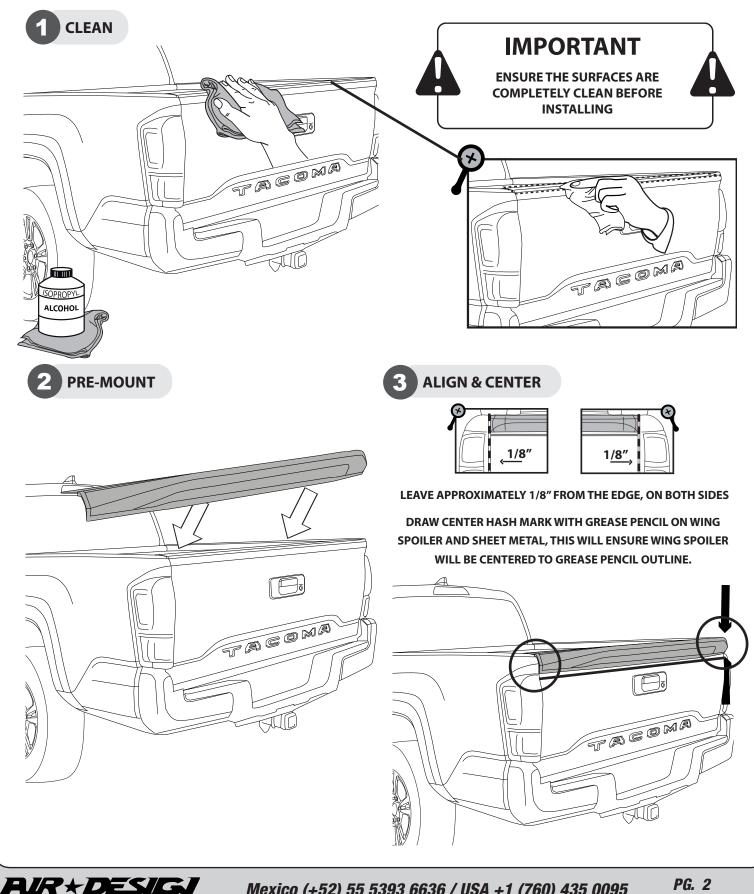
*Already installed in the part

ITEM	DESCRIPTION	DRAWING	AMOUNT
A	*VHB TAPE		N/A
в	GREASE PENCIL	GREASE PENCIL	1 pc
С	ADHESION PROMOTER		1 pc

DATE: 07.01.20 VERSION 0



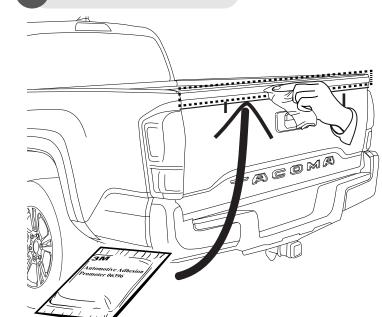
INSTALLATION MANUAL





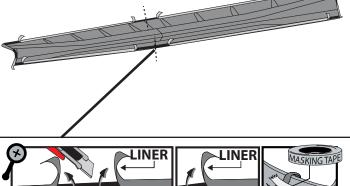
INSTALLATION MANUAL

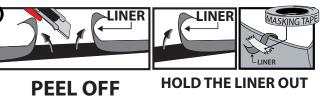
ADHESION PROMOTER



A full surface contact between tape and substrate is decisive for good adhesion performance. Contact is achieved by applying pressure. In practice a pressure between 40 and 50 N/cm² is usually needed and an application temperature between 25 and 45 °C or 77 and 113 °F is also necessary. During application, add-on parts and tapes must have the similar temperature.

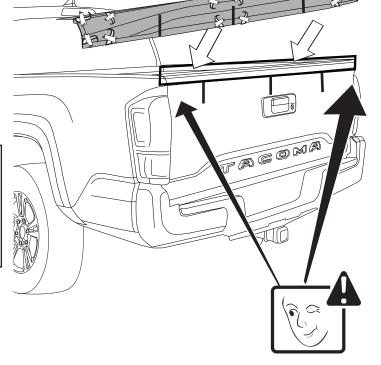
6 PLACE





WARM SURFACES WITH HEAT GUN IF SURFACE

TEMPERATURE IS TOO COLD.




PEEL

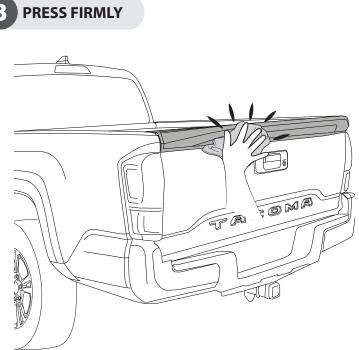
5

www.airdesignusa.com



INSTALLATION MANUAL





INSTALLED PART

